Kit 1 Shower channel CeraFloor Pure with drain body DallFlex Kit 2 Shower channel CeraWall Pure with drain body DallFlex



DALLMER

Drainage by design. Since 1913

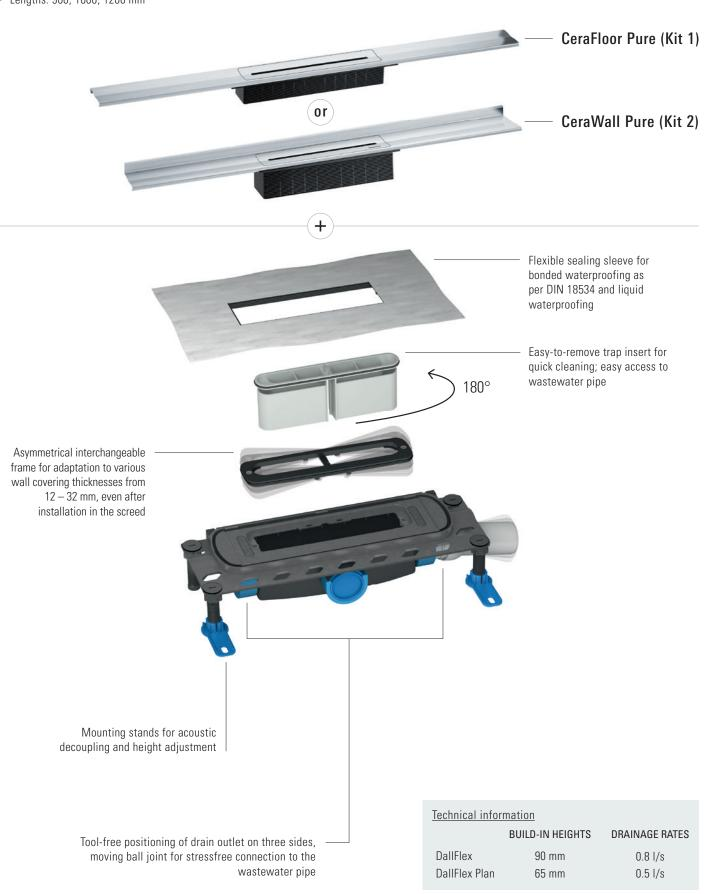


Shower channels with **DallFlex** drain body The detail makes the difference



Special characteristics:

- Installation in the screed, can be freely positioned against the wall or in the floor, depending on preference
- Universal drain body with removable trap insert and unique click-in sealing sleeve
- Lengths: 900, 1000, 1200 mm



Kit 1: Installation example for **CeraFloor Pure** shower channel with **DallFlex** drain body when installed flush-in-floor



- 1. 1.5 mm sloped stainless steel
- 2. Void-free laying in the adhesive bed
- 3. DallFlex sealing sleeve
- 4. Bonded waterproofing

INSTALLATION IN 3 STEPS:



1. Insert the drain body into the screed

SIMPLE CLEANING:



2. Fasten the sealing sleeve with a click on the drain body, then seal off against water



3. Insert the shower channel into the adhesive (like a tile)



Rinse off with warm water



Our service for you: www.dallmer.com/en/installation-videos

At dallmer.com you will find an installation video showing you how easy CeraFloor and DallFlex are to install.

Kit 1: Shower channel **CeraFloor Pure** with drain body **DallFlex**, for installation anywhere in the shower area

DALLMER Shower channel CeraFloor Pure

Drainage strip with integrated transverse fall, flush-mounted in the shower area. Suitable for floor finish of 12 - 32 mm and wall finish of 12 - 24 mm (including adhesive), length can be adjusted by one millimeter.

SPECIFICATION

- Cover plate
- Accessories for installation and positioning
- Temporary blanking plate

MATERIAL

304 stainless steel, 1.5 mm, load class K 3 (300 kg)

DALLMER Drain body DallFlex

Conforming to DIN EN 1253

Outlet DN 50 horizontal, can be positioned on three sides without tools, with ball-joint, adjustable 0 – 15 degrees. Build-in height 90 mm, removable trap insert with 50 mm water seal.

DALLMER Drain body DallFlex Plan

Outlet DN 40 horizontal, can be positioned on three sides without tools, with ball-joint, adjustable 0 - 15 degrees. Build-in height 65 mm, removable trap insert with 30 mm water seal.

SPECIFICATION

- Integrated anchors for extra grip in the screed
- Flexible sealing collar for secure bonding of under-tile waterproofing
- Accessories for sound insulated installation
- Removable trap insert
- Temporary blanking platel

MATERIAL

Drain body polypropylene, outlet DN 50 polypropylene, outlet DN 40 polyethylene

FLOW RATE T (with 20 mm wat		
	Required	Dallmer
DN 50	0.8 l/s	0.8 l/s

BUILD-IN HEIGHT DRAIN BODY: 90 MM

ITEM	PART NO.
Shower channel kit CeraFloor Pure, DN 50, 900 mm	539496
Shower channel kit CeraFloor Pure, DN 50, 1000 mm	539878
Shower channel kit CeraFloor Pure, DN 50, 1200 mm	539885

BUILD-IN HEIGHT DRAIN BODY: 65 MM


ITEM	PART NO.
Shower channel kit CeraFloor Pure Plan, DN 40, 900 mm	539922
Shower channel kit CeraFloor Pure Plan, DN 40, 1000 mm	539939
Shower channel kit CeraFloor Pure Plan, DN 40, 1200 mm	539946



Shower channel kit CeraFloor Pure Plan. DN 40

Shower channel kit CeraFloor Pure, DN 50

Kit 2: Installation example for CeraWall Pure with DallFlex drain body when installed on the wall



- 1. 1.5 mm sloped stainless steel
- 2. Void-free laying in the adhesive bed
- 3. Bonded waterproofing
- 4. Self-adhesive sound insulation
- 5. DallFlex sealing sleeve

INSTALLATION IN 3 STEPS:



1. Insert the drain body into the screed

SIMPLE CLEANING:

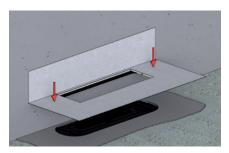


Rinse off with warm water

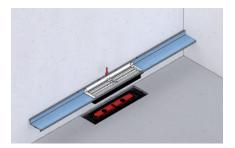


Our service for you: www.dallmer.com/en/installation-videos

At dallmer.com you will find an installation video showing you how easy CeraWall and DallFlex are to install.



2. Fasten the sealing sleeve with a click on the drain body, then seal off against water



3. Insert the shower channel into the adhesive (like a tile)

Kit 2: Shower channel **CeraWall Pure** with drain body **DallFlex**, for installation against the wall

DALLMER Shower channel CeraWall Pure

Drainage strip with integrated fall, visibly installed at the junction of wall and floor. Suitable for floor finish of 12 - 32 mm and wall finish of 12 - 24 mm (including adhesive), length can be adjusted by one millimeter.

SPECIFICATION

- Cover plate
- Self-adhesive sound insulating tape
- Accessories for installation and positioning
- Temporary blanking plate

MATERIAL

304 stainless steel, 1.5 mm, load class K 3 (300 kg)

DALLMER Drain body DallFlex

Conforming to DIN EN 1253 Outlet DN 50 horizontal, can be positioned on three sides without tools, with ball-joint, adjustable 0 – 15 degrees. Build-in height 90 mm, removable trap insert with 50 mm water seal.

DALLMER Drain body DallFlex Plan

Outlet DN 40 horizontal, can be positioned on three sides without tools, with ball-joint, adjustable 0 – 15 degrees. Build-in height 65 mm, removable trap insert with 30 mm water seal.

SPECIFICATION

- Integrated anchors for extra grip in the screed
- Flexible sealing collar for secure bonding of under-tile waterproofing
- Accessories for sound insulated installation
- Sound absorbing and height adjustable levelling legs
- Removable trap insert
- Temporary blanking platel

MATERIAL

Drain body polypropylene, outlet DN 50 polypropylene, outlet DN 40 polyethylene

FLOW RATE TESTED TO DIN EN 1253 (with 20 mm water over cover plate)				
	Required	Dallmer		
DN 50	0.8 l/s	0.8 l/s		

BUILD-IN HEIGHT DRAIN BODY: 90 MM

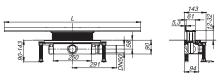
ITEM	PART NO.
Shower channel kit CeraWall Pure, DN 50, 900 mm	539892
Shower channel kit CeraWall Pure, DN 50, 1000 mm	539908
Shower channel kit CeraWall Pure, DN 40, 1200 mm	539915

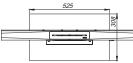
BUILD-IN HEIGHT DRAIN BODY: 65 MM

ITEM	PART NO.
Shower channel kit CeraWall Pure Plan, DN 40, 900 mm	539953
Shower channel kit CeraWall Pure Plan, DN 40, 1000 mm	539960
Shower channel kit CeraWall Pure Plan, DN 50, 1200 mm	539977

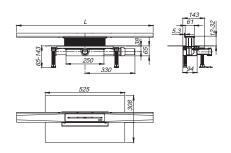


Build-in height 65 or 90 mm





Shower channel kit CeraWall Pure, DN 50



Shower channel kit CeraWall Pure Plan, DN 40

Dallmer Ltd. 4 Norman Way Lavenham, Sudbury Suffolk C010 9PY United Kingdom

- T +44 1787 248244
- F +44 1787 248246
- E info@dallmer.com W www.dallmer.com



DALLMER